

04th February, 2019

To
Dept. of Corporate Services (CRD)
BSE Limited
Phiroze Jeejeebhoy Towers,
Dalal Street,
Mumbai - 400 001

Listing Department
The National Stock Exchange Limited of India Limited
Bandra Kurla Complex,
Bandra East,
Mumbai - 400 051

Scrip Code: 540064

Symbol: FRETAIL

Dear Sir / Madam,

<u>Sub.: Board Meeting outcome and declaration of Unaudited Financial Results for the Quarter and Nine Months ended 31st December, 2018 / Presentation to Analysts / Investors.</u>

With reference to the above and pursuant to the Regulation 33 and other applicable provisions of SEBI (Listing Obligations and Disclosure Requirements) Regulations, 2015 ("SEBI Listing Regulations"), we enclose herewith the following:

1. Unaudited Financial Results for the Quarter and Nine Months ended 31st December, 2018;

These financial results have been reviewed by the Audit Committee and approved by the Board of Directors at its meeting held today.

2. Limited Review Report on the above Unaudited Financial Results duly issued by M/s. NGS & Co., LLP, the Statutory Auditors of the Company.

The meeting of the Board of Directors commenced at 02:15 PM and concluded at 04:40 PM.

In terms of applicable provisions of SEBI Listing Regulations, please also find enclosed herewith the presentation being forwarded to Analysts / Investors on the Unaudited Financial Results of the Company for the Quarter and Nine Months ended 31st December, 2018. The same is also available on Company's website: <a href="https://www.futureretail.co.in">www.futureretail.co.in</a>.

The above is for your information and record, please.

Thanking you,

Yours faithfully, For Future Retail Limited

Virendra Samani Company Secretary

Encl.: as above.



	Statement of Unaudited St	andalone Financial Res	ults for the Quarter a	and Nine months ende	d December 31, 2018		(₹ in Crore)
Sr. No.	Particulars	3 months ended 31-12-2018	Preceding 3 months ended 30-09-2018	Corresponding 3 months ended in previous year 31-12-2017	9 months ended 31-12-2018	Corresponding 9 months ended in previous year 31-12-2017	12 months ended 31-03-2018
		Unaudited	Unaudited	Unaudited	Unaudited	Unaudited	Audited
1	Income						
	a) Revenue from operations	5,301.07	4,928.52	4,693.39	14,768.30	13,808,71	18,477,97
	b) Other Income	5.21	5.88	2.68	14.32	8.03	11.67
	Total Income	5,306.28	4,934.40	4,696.07	14,782.62	13,816,74	18,489.64
2	Expenses						
	a) Purchases of stock-in-trade	3,989.18	3,746.97	3,768.02	11,238,01	10.693.44	14,422,55
	b) Changes in inventories of stock-in-trade - (Increase) / Decrease	(68.55)	(132.68)	(261.01)	(409.02)	(368.46)	(681.87
	c) Employee benefits expense	277.24	270,31	235.32	798.91	679,98	929,95
	d) Finance costs	56.26	55.39	23.22	162.74	126.09	175.38
	e) Depreciation and amortisation expense	25.34	22.98	11.24	68.18	33.18	53.43
	f) Rent including lease rental	375.01	367.37	347.56	1,107.08	1,040,88	1,405.33
	g) Other expenses	450.37	428.96	388.58	1,287.07	1,127,95	1,569.69
	Total Expenses	5,104.85	4,759.30	4,512,93	14,252,97	13,333.06	17.874.46
3	Profit from ordinary activities before Exceptional Items and Tax (1-2)	201.43	175.10	183.14	529.65	483.68	615.18
4	Exceptional Items					20	(603.87)
5	Profit from ordinary activities before Tax (3+4)	201.43	175.10	183.14	529.65	483.68	11.31
6	Tax Expense	- 4		2			
7	Profit for the period (5-6)	201.43	175.10	183.14	529,65	483,68	11.31
8	Other Comprehensive Income	0.00	(0.00)	0.00	(0.00)	0.00	
9	Total Comprehensive Income (7+8)	201.43	175.10	183.14	(0.00) 529.65	0.00	1.96
10	Paid up equity share capital (Face value of ₹ 2/- per share)	100.52	100.51	100.40	100.52	483.68 100.40	100.40
11	Other Equity				1000		2,995.87
12	Basic and Diluted EPS (Before Exceptional Items) (in ₹)	4.01	3.48	3.70	10.54	9,84	12.45
13	Basic and Diluted EPS (After Exceptional Items) (in ₹)	4.01	3.48	3.70	10.54	9.84	0.23

1 The above results were reviewed and recommended by the Audit Committee and thereafter approved by the Board of Directors of the Company at its meeting held on February 04, 2019. Statutory Auditors have Issued Limited Review Report on the same.

2 Consequent to the Demerger of Home Retail Business Undertaking and vesting with Praxis Home Retail Limited and vesting of demerged Retail Business Undertaking of Hypercity Retail (India) Limited with the Company, the financial results for the quarter and nine months ended December 31, 2018 are not comparable with corresponding periods of previous year.

During the quarter ended December 31, 2018, the Company has made allotment of total 30,000 Equity Shares of ₹ 2/- each to the concerned employees of the Company, upon exercise of the vested options granted to them under FRL ESOP Plan, 2016. None of the employees is in receipt of equity shares exceeding 1% of the equity share capital of the Company against the vested options exercised by them under FRL ESOP Plan, 2016.

4 The Company has adopted Ind AS 115 'Revenue from Contracts with Customers' w.e.f. April 01, 2018. The application of Ind AS 115 does not have any material impact on the financial results of the Company.

5 Figures for the previous financial period have been re-arranged and re-grouped wherever necessary.

6 According to the requirements of Schedule III of the Companies Act, 2013, sales for the period up to June 30, 2017, presented in these financial results are Inclusive of excise duty. Consequent to the applicability of Goods and Service Tax (GST) w.e.f, July 1. 2017, sales are shown net of GST

7 The Company has only one business segment i.e. "Retail".

THE REPORT OF THE PARTY OF THE

By Order of the Board

Kishore Siyani Chairman & Managing Director

Date: February 04, 2019

Place : Mumbai

Notes

CINI - I E1000MU2007DI C260260



#### LIMITED REVIEW REPORT

To,
The Board of Directors
Future Retail Limited

We have reviewed the accompanying Unaudited financial results of **Future Retail Limited** ("the Company") for the quarter and nine months period ended December 31, 2018 ("the Statement")' being submitted by the Company pursuant to the requirement of Regulation 33 of the SEBI(Listing Obligations and Disclosure Requirements) Regulations, 2015, as modified by Circular No. CIR/CFD/FAC/62/2016 dated July 5, 2016. This Statement which is the responsibility of the Company's Management and approved by the Board of Directors, has been prepared in accordance with the recognition and measurement principles laid down in the Indian Accounting Standard 34 "Interim Financial Reporting" ("Ind AS 34"), prescribed under Section 133 of the Companies Act, 2013 read with relevant rules issued thereunder and other accounting principles generally accepted in India. Our responsibility is to issue a report on the Statement based on our review.

We conducted our review of the Statement in accordance with the Standard on Review Engagements (SRE)2410 "Review of Interim Financial Information Performed by the Independent Auditor of the Entity", issued by the Institute of Chartered Accountants of India. This Standard requires that we plan and perform the review to obtain moderate assurance as to whether the Statement is free of material misstatement. A review is limited primarily to inquiries of Company personnel and analytical procedures applied to financial data and thus provides less assurance than an audit. We have not performed an audit and, accordingly, we do not express an audit opinion.

Based on our review conducted as stated above, nothing has come to our attention that causes us to believe that the accompanying Statement of unaudited financial results prepared in accordance with the aforesaid Indian Accounting Standard and other accounting principles generally accepted in India, has not disclosed the information required to be disclosed in terms of Regulation 33 of the SEBI(Listing Obligations and Disclosure Requirements) Regulations, 2015, as modified by Circular No. CIR/CFD/FAC/62/2016 dated July 5, 2016, including the manner in which it is to be disclosed, or that it contains any material misstatement.

For NGS & Co. LLP

**Chartered Accountants** 

Firm Registration No: 119850W

Ashok A. Trivedi

Partner

Membership No.:042472

Mumbai

February 04, 2019

CO

MUMB



# **FUTURE RETAIL!!!**

	Important Updates	»» »» »	03
2	Integration with Technology and Loyalty	»» »» »	08
3	Quarter in Numbers	»» »» »	11
4	Marketing Updates	»» »» »	15



# IMPORTANT UPDATES







#### **Important Update**



- 1. Over the past four years, FRL has integrated its operations efficiently and built an unparalleled pan-India network of 1,444 stores in 409 cities of India -
  - ~85% of the business (Large Format) is growing at over 10% SSSG over the last 15 consecutive quarters and the remaining 15% (Small Format) is fast building distinctive strong MOATs for itself
- FRL has been the only Retailer in India to have acquired five retail businesses, has successfully integrated them and continues to create superior businesses post acquisition -
  - Hypercity (Large Format) has delivered 3.6% EBITDA in Q3FY19 v/s -20% in Q4FY18 (quarter of acquisition)
  - Northern India Small Stores (largely Easyday) are EBITDA profitable v/s -6% in FY16 (year of acquisition)
- 3. With the completion of rapid inorganic growth phase, management now believes that this is an opportune time to let FRL chart its growth independently with the deployment of data and technology
- 4. The cash-flows and balance-sheet of FRL are well positioned for sustained growth potential with improving margins
  - ROCE of 19.4% (ROE 20.1%) in Sep' 18 v/s 13.4% (ROE 9.1%) in Mar'16
- 5. Promoters and Management are highly motivated to contribute towards an integrated growth for FRL
- 6. To this extent, Promoters are committing an Equity Infusion of Rs. 2,000cr at a price of Rs. 505 per share
- 7. Above equity infusion, coupled with inflow of upside share, shall aid in reducing the lease rentals payable to FEL.

  The endeavor is to completely do away with lease rentals in next 18 months. Management firmly believes that this -
  - Shall be hugely accretive to margins for business and will give a strong philip to growth
  - Will maintain the strong trajectory of improving return on capital at FRL



#### **Performance Snapshot**

#### **Network Snapshot**

#### **Business Snapshot**

- Company delivered a Y-o-Y revenue growth of 13%
- EBITDA increased by 30% on Y-o-Y basis to reach 5.3%
- PAT increased by 10% Y-o-Y to reach 3.8%
- Over 15 consecutive quarters of almost double digit SSG at Big Bazaar
  - 10.1% in Q3FY19
  - 5.9% Overall SSG in Q3FY19
- Strong base for Future Pay:
   ~30% revenue contribution on
   a run-rate basis. Future Pay is
   now attractively placed for
   management to reap sharp
   synergies across functions

- Present in **409** cities with 1,444 stores
- Over 50 cities with >1 million population have a Big Bazaar store
- Strategic focus on Tier 2/3 towns - 7 new large format stores
- Fast increasing network of small format stores consistent with Technology and Supply Chain investments

- Small Stores delivered a growth of 29% on a Y-o-Y basis
- Scale continues to empower operating leverage
- Customer Conversions 7%
   improvement on a Y-o-Y basis
- Building Tech and Digital capabilities are a focus area for management and Company is inching closer to a more robust O20 strategy



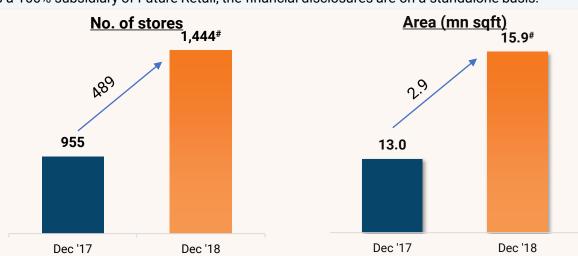


#### FRL Store Network

	_	As on 31 Dec 2018			During Oct – Dec '18		
	Format	Stores	Cities	Area (mn sqft)	Net Store additions	Area added (mn sqft)	
	BIG BAZAAR Making India Beautiful	286	144	12.5	2	0.14	
Large Format	<b>fbb</b>	89	43	0.9	15	0.14	
	Foodhall	11	5	0.1	1	0.02	
Small Format*	easyday fresh WHSmith	1,050	312	2.3	91	0.20	
Others	ezone <sup>*</sup> smarter living	8	5	0.1	(1)	(0.01)	
Cumulative		1,444	409	15.9	108	0.49	

<sup>\*</sup>The above store count includes 100 WH Smith stores having a total area of 0.06 mn sqft. WH Smith is a 100% subsidiary of Future Retail, the financial disclosures are on a standalone basis.





# The store count and area as on 31 Dec 2018 include Hypercity and WH Smith stores not included in the base quarter



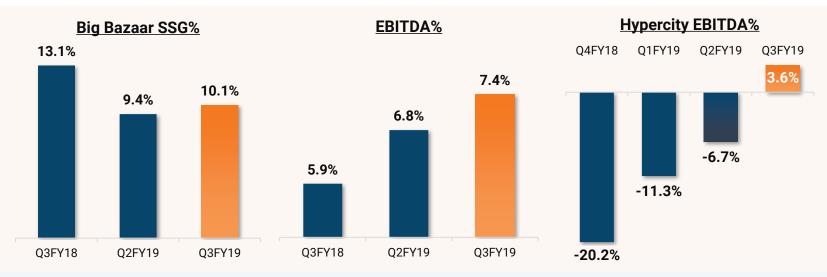




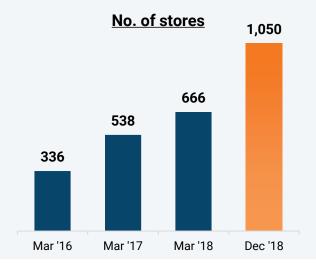
#### **Formats Performance Summary**











- >2 year old stores @ >1,500 members or more are profitable
- >1 year old stores @ 1,500 members or more at -0.5% EBITDA
- Stores with 1,500 members inching closer to BEP on a run rate basis
- Southern India stores continue to be under integration
- Key focus on supply chain capabilities and data-led technology deployments to reduce costs, improve availability and drive productivity





# INTEGRATION WITH TECHNOLOGY AND LOYALTY



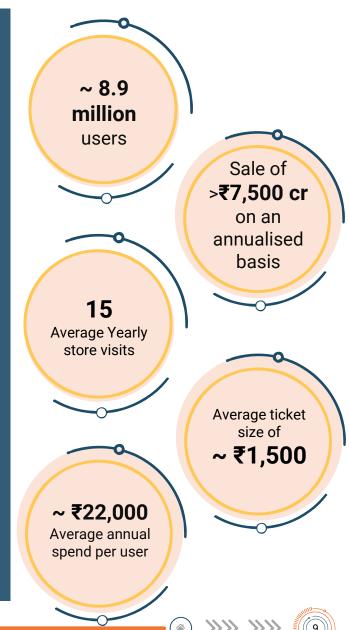




### Future Pay: Creating a unique platform with strong ecosystem synergies

## FUTURE RETAIL





## **Easyday Membership: Gateway to Consumption wallet in Small Stores**

## **FUTURE RETAIL!!!**











## **QUARTER IN NUMBERS**

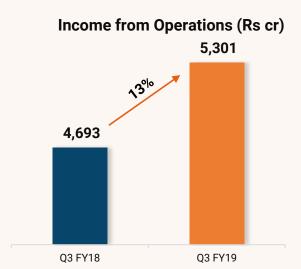
·>>>>>>



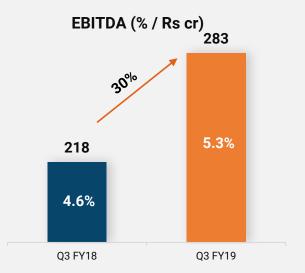


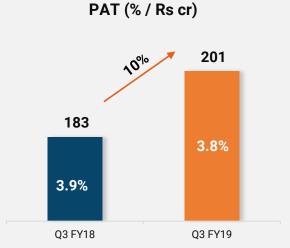








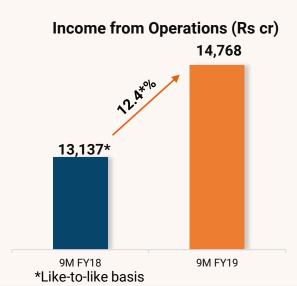




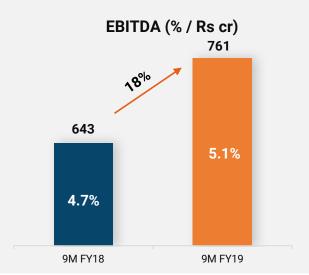


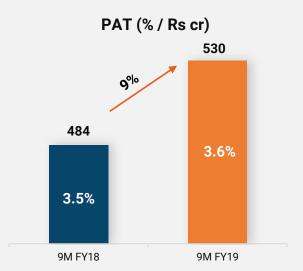
## **9M FY19 Performance Summary**















Doubioulous (3 ov)	3	3 months ended				Growth		
Particulars (₹ cr)	31-Dec-18	30-Sep-18	31-Dec-17		Y-o-Y	Q-o-Q		
Income from Operations	5,301	4,929	4,693		13%	8%		
Gross Profit	1,380	1,314	1,186		16%	5%		
Gross Margin %	26.0%	26.7%	25.3%					
Employee benefits expense	277	270	235					
Rent including lease rentals	375	367	348					
Other Expenditures	450	429	389					
Total expenditure	1,103	1,067	971					
Other Income	5	6	3					
EBITDA	283	253	218		30%	12%		
EBITDA%	5.3%	5.1%	4.6%					
Depreciation and amortisation	25	23	11					
EBIT	258	230	206		25%	12%		
EBIT %	4.9%	4.7%	4.4%					
Finance Costs	56	55	23					
PBT	201	175	183					
Tax Expenses	-	-	-					
PAT	201	175	183		10%	15%		
PAT%	3.8%	3.6%	3.9%					
















#### **Award winning Marketing Campaigns**

## **FUTURE RETAIL!!!**





## We are growing with our Customers

## **FUTURE RETAIL**

# Connecting to every customer through latest platforms





#### **Creating a social impact**

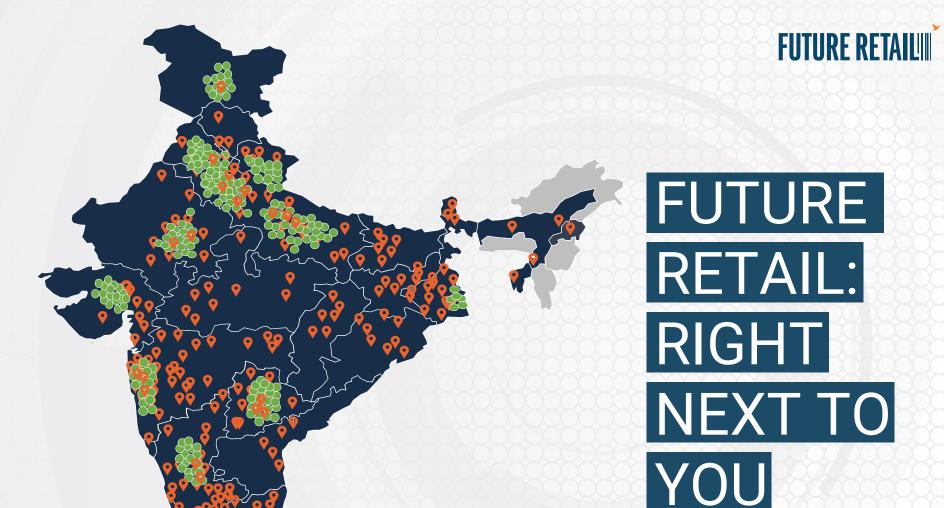












This report contains forward-looking statements, which may be identified by their use of words like 'plans', 'expects', 'will', 'anticipates', 'believes', 'intends', 'projects', 'estimates', or other words of similar meaning. All statements that address expectations or projections about the future, including but not limited to statements about the Company's strategy for growth, product development, market position, expenditures, and financial results are forward-looking statements. Forward-looking statements. Forward-looking statements. Forward-looking statements are based on certain assumptions and expectations of truture events. The Company cannot guarantee that these assumptions and expectations are accurate or will be realized. The Company's actual results, performance or achievements could thus differ materially from those projected in any such forward looking statements. The Company assumes no responsibility to publicly amend, modify or revise any forward looking statements, on the basis of any subsequent developments, information or events.

#### **Corporate Office:**